Molteni & C

TWELVE A.M. COLLECTION — NERI&HU 2019

1-



Typically oriental, the bed is simple and essential, featuring wood as the main material, teamed with metal and soft textiles or leather. The headboard is tall and inviting, almost embracing the bed itself. The inside of the headboard is lined with soft textiles or monochrome leather and in the centre it supports a comfortable cushion, which acts as a headrest. The cushion is hooked to the headboard by means of different colours hide leather two straps. At the side of the headboard there are two small circular wooden trays that act as bedside shelves. At the back, if the bed is positioned in the centre of the room, Twelve A.M. can be fitted with a small projecting shelf. The bed's wooden frame rests on four slim metal legs, which, in turn, support a concave leather or textile container that can accommodate all types of mattresses. A comfortable bench, echoing the design of the bed, the cushion of which is held by leather straps like the bed, can be placed at the foot of the bed.

In case of customer slatted base and/or mattress, check the correspondence of the measurements with the standard ones in the price list.



This symbol shows that the product has removable upholstery. Only qualified personnel can remove the upholstery of some of our products. If this information is pertinent, it will be included in the warnings section.



This symbol shows that the product is available on request in a fire resistant version that complies with the standards BS 5852 and TB 117-2013.

The buyer is responsible for checking to make sure that the product is suitable and compliant with the requirements for the designated use and the current applicable laws and standards for the destination and use of the product.

DATASHEET

REGISTERED DESIGN

IX.2022

Dimensions in centimeters and inches. The right to discontinue and make changes is reserved. This information is based on the latest product information available at the time of printing.

TWELVE A.M. COLLECTION-NERI&HU

FINISHES

NOTES

fabric and leather covers are difficult to remove.

FINISHES OF FEET AND METAL ELEMENTS pewter colour

FINISHES OF WOODEN PARTS eucalyptus

FINISHES OF BONDED HIDE LEATHER ELEMENTS

ivory black dark brown natural

mud green dove grey

Molteni & C

2-4

TECHNICAL INFORMATION

PADDED HEADBOARD

Plywood structure with variable density polyurethane foam padding. Cover in bonded velveteen.

PADDED BED SURROUND

Plywood structure with variable density polyurethane foam padding. Cover in bonded velveteen.

HEADBOARD, BED SURROUND AND WOODEN PANELS (BED - BENCH) Plywood panel covered with Eucalyptus wood veneer (Eucalyptus globulus).

CUSHIONS (BED - BENCH)

Polyurethane with high bearing capacity covered with bonded velveteen: regenerated hide leather securing straps in Molteni range hues.

BENCH

Painted aluminium fusions with non-slip plastic floor slides.

BENCH BASE

Painted aluminium fusions with non-slip plastic feet. Floor slides in non-slip plastic.

REMOVABLE OUTER COVER

(See enclosed label, specific for the cover in question).

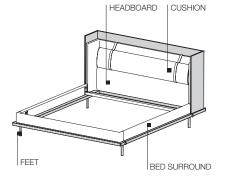
BED BASE SPACER

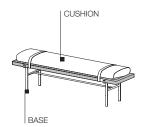
Plastic.

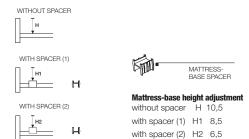












DATASHEET

REGISTERED DESIGN

IX.2022

TWELVE A.M. COLLECTION— NERI&HU 2019

DIMENSIONS

Notes

- ▶ Depth of 210 cm (82 3/4") (inner measurement) is also available on TLO17 TLO18.
- ▶ Slatted bases with manual and / or electric movement cannot be used.

slatted bases with manual and/ or electric movement cannot be used

INNER DIMENSIONS		OUTER DIMENSIONS	
L1 Width	P2 Lenath	L Width	P Length
170 66 7/8"	200 78 3/4" standard model *	187 73 5/8"	227 89 3/8" standard model *
180 70 7/8"	200 78 3/4" standard model *	197 77 ¹ /2"	227 89 3/8" standard model *
155 61"	205 80 3/4"	171 673/8"	232 91 3/8"
195 763/4"	205 80 3/4"	211 83"	232 91 3/8"
	* 210 on request 82 3/4"		* 237 on request 93 1/4"
	L1 Width 170 667/8" 180 707/8" 155 61"	L1 P2 Width Length 170 66 7/8" 200 78 3/4" standard model * 180 70 7/8" 200 78 3/4" standard model * 155 61" 205 80 3/4" 195 76 3/4" 205 80 3/4" * 210 on request	L1 P2 Width Length Width 170 66 7/8" 200 78 3/4" standard model * 187 73 5/8" 180 70 7/8" 200 78 3/4" standard 197 77 1/2" 155 61" 205 80 3/4" 171 67 3/8" 195 76 3/4" 205 80 3/4" 211 83" * 210 on request

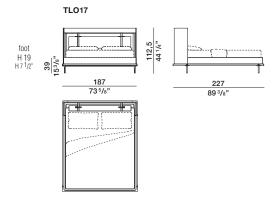
D / D1 Space for insertion of the slatted base 6,5 / 32,5 2 1/2" / 12 3/4"

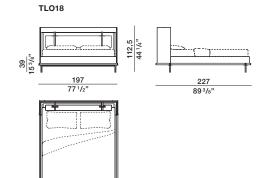
8,5 / **30,5** 3 3/8" / 12" **10,5** / **28,5** 4 1/8" / 11 1/4"

Molteni & C

3-

bed taking a single slatted base or 2 individual slatted bases

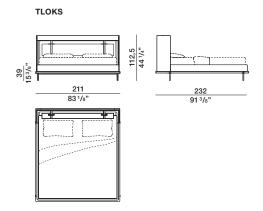




bed taking a single slatted base or 2 individual slatted bases

TLOQS

171
171
67 ³/₆"
232
91 ³/₆"



DATASHEET

REGISTERED DESIGN

IX.2022

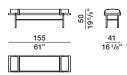
TWELVE A.M. COLLECTION— NERI&HU 2019

DIMENSIONS

Bench

TPA1

Molteni & C



4-4

accessories

night table W 30 D 32,5 H 39 W 11 3/4" D 12 3/4" H 15 3/8"



TCO1

W 85 D 20 tot H 12 W 33 1/2" D 7 7/8" tot H 4 3/4"

shelf

TME1

clothes hanger W 2 D 5 H 23 W 3/4" D 2" H 9"



TPO1

DATASHEET

REGISTERED DESIGN

IX.2022