
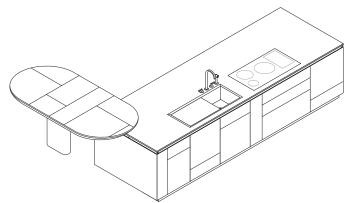
## **INTERSECTION** VINCENT VAN DUYSEN 2020





Vincent Van Duysen's new project for Dada, Intersection, is a kitchen with a strong expressive character and refined details that highlight the excellence of the brand in thematerials processing. Intersection is a system that offers an infinite range of linear, corner or island compositions, where surfaces and worktops create interplays of light and shadow.



#### **FINISHES**

Island and linear composition Black oak bases and columns doors, Breccia Capraia marble worktop, Splashback and horizontal finger recess, Pewter skirting and vertical finger recess Oval Snack thermo oak



#### **PLUSES**

- Design by Vincent Van Duysen
- Strong expressive identity
- Inlaid sculptural façades
- Geometric inlaid patterns
- Material continuity between top and finger recess profile
- Every kitchen is like a tailored dress
- Masterful processing of materials

## **INTERSECTION**

## Finger recess opening kitchen

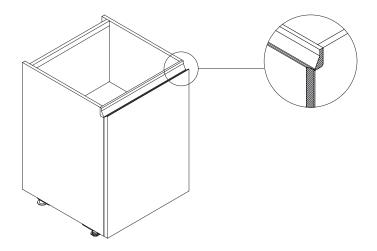
H. unit structure = 801 mm

H. door = 797 mm

H. kitchen with 60 mm skirting = 861 mm

H. kitchen with 100 mm skirting = 901 mm

door th 25 mm



Designed as a sculptural detail, it creates a channel below its edge that allows doors and drawers to open without the need for handles.



#### **FINISHES**

OPTION 1

Titan, Pewter

Bronze finish

OPTION 2

finish in marble

Granite

Stone





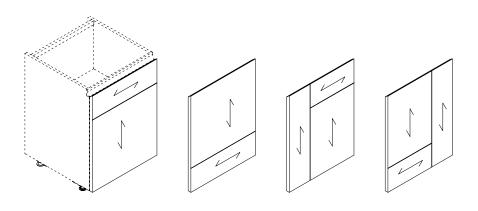
## INTERSECTION

## Doors - Version finishes with processing:

Inlay work on the doors enhances the materiality of essences and ennobles the plasticity of the lacquered surfaces, with a design resembling architecture and dominated by geometric proportion.



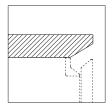
FINISHES
Wood (NOT teak)
Hybrid





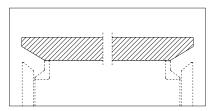
## INTERSECTION

Worktop Shaped door th 25 mm




Wall composition

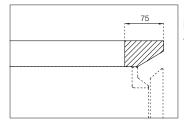
structure	worktop
331	361
595	625
745	775



Island composition

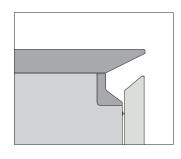
structure	worktop
595	655
745	805
331 + 595	986
331 + 745	1136
595 + 595	1250





Hole distance for built in appliances from the front edge

### Finishes categories

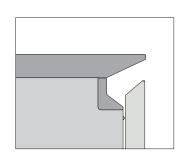




th 30 mm



**FINISHES** Laminate Fenix® Stones Silestone Dekton Cartapietra Steel

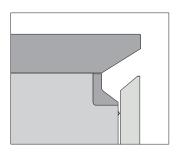




th 36 mm



**FINISHES** Ceramic

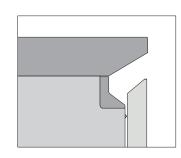




th 48 mm



**FINISHES** Ceramic





th 50 mm



**FINISHES** Stones Silestone Dekton Cartapietra Steel

## INTERSECTION

### Snack Intersection — th 50 mm

Available in two versions: rectangular and oval. Available in range woods (NO teak and palm). Available in the versions STANDARD or WITH PROCESSING. Use only on this kitchen model.



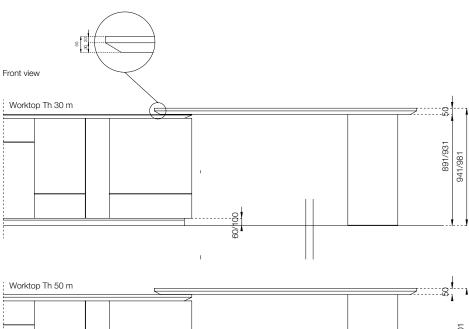
### WORKTOP FINISHES

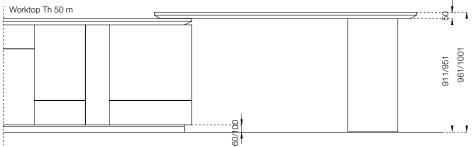
Woods (No teak and palma)

#### STRUCTURE FINISHES

Woods

(No teak and palma)





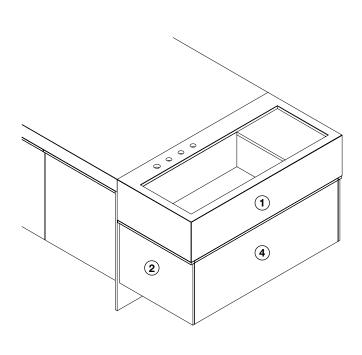


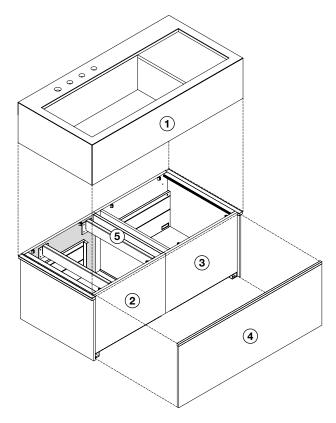


## **INTERSECTION**

### Sink

- 1. Ratio sink
- 2. Terminal sink base unit H 431 mm
- 3. Terminal base unit H 431 mm
- 4. Additional end panel
- 5. Beam for stone sink





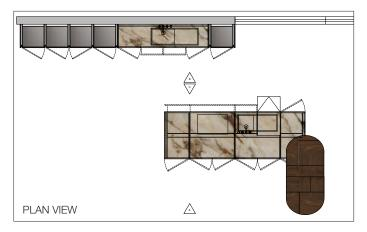




### INTERSECTION

## Compositions







### FINISHES

#### INTERSECTION\_ISLAND

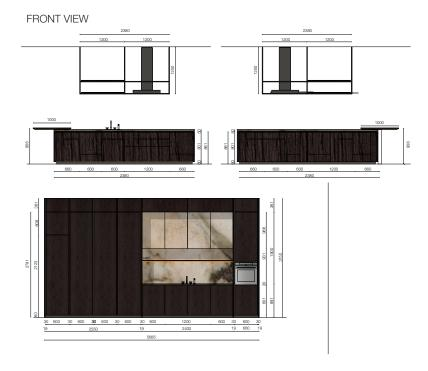
Slate structure
Black oak base unit doors with
processing
Black oak side panels with processing
Breccia capraia marble th. 50 Top
Breccia capraia marble horizontal
Finger recess
Pewter skirting h.60
Oval snack thermo oak

#### K-20 SUSPENDED HOOD

Thermo oak snack with processing N.2 Woody stools All base units with internal led lights K-20 suspended hood Black matt lacq. Structure Black matt lacq. Hood Fume' glass shelves Black matt lacq. Slats

## INTERSECTION\_WALL COMPOSITION

COMPOSITION
Slate structure
Black oak doors without processing
Black oak side panels without
processing
Breccia capraia marble th. 50 Top
Breccia capraia marble back splash
Breccia capraia marble horizontal
Finger recess
Pewter vertical finger recess
Pewter skirting h.60
Pewter "wing" lighting bar
All base units with internal led light





## **INTERSECTION**

## Modularity

MODULE	LENGTH	HEIGHT	DEPTH	DOOR THIKNESS	DOOR THIKNESS WITH HANDLE
ON FLOOR BASES	300 450 600 900 1200	801	331 595 745	25	
SUSPENDED BASES	360 510 660				

#### Door finishes

Door finishes								
LP Laminates   Price Range	E 2		LX Fenix® NTM   PRICE RANG	SE 4				
SILK CHALK WHITE	SILK SILICA	SILK DOVE GREY	KOS WHITE	MALÉ WHITE	LUXOR BEIGE			
WHITE	LIGHT GREY	TASMANIA	EFESO GREY	INGO BLACK	ARIZONA BEIGE			
PLASTER ANTHRACITE			OTTAWA CASTORO	ANTRIM GREY	LONDON GREY			
ES WOODS   PRICE RANGE 6			BROMO GREY					
LIGHT OAK	WALNUT	EUCALYTPUS	LO, LL LACQUERED   PRICE RANG	E 5/7				
GRAPHITE OAK	GREY OAK	DARK WALNUT	WHITE	CHALK WHITE	PEARL			
BLACK OAK	THERMO OAK	LIGHT ELM	SILICA	SAND	DUNE			
DARK ELM			LIGHT GREY	DOVE GREY	PLATINUM			
ES WOODS   PRICE RANGE 7	LX FENIX® NTA   PRICE RANG	SE 7	CLAY	DOLOMITE	LEAD			
DARK PALM	ACCIAIO HAMILTON (NTA)		MOKA	LIGHT BLUE GREY	MUSTARD			
LS SPECIAL LACQUERED   PR	ICE RANGE 6		ANTHRACITE	BLACK	COPPER			
GOLD	TITAN	PEWTER	LONDON SKY	STARDUST	MOONLIGHT			
BRONZE			SPICE					
LSH SPECIAL LACQUERED   PR	ICE RANGE 7	IX METALS   PRICE RANGE 9	IX METALS   PRICE RANGE 10					
METAL HYBRID BRONZE	METAL HYBRID SLATE	INOX STEEL	FERROVIA STEEL	NEBULA STEEL				

#### HYBRID LACQUER

These lacquered surfaces can reproduce the mirror effect of metals while maintaining the right degree of opacity, perfectly in line with current market trends. The result of highly technological painting cycles, this finish guarantees a smooth surface and good scratch resistance. It will not yellow, lasts over time and resists uv rays..